

HORIZON 2020

Programme Committee for specific programme

in configuration

SMEs & Access to Risk Finance

11th meeting Brussels, 8 June 2016

InnovFin actions: state of play





InnovFin products







SMEs	Mid-Caps	Large Caps	Thematic Finance	Advisory
Inno√Fin SME Guarantee	Inno√Fin MidCap Guarantee	InnovFin Large Projects	Inno√Fin Energy Demo Projects	InnovFin Advisory
Inno√Fin SME Venture Capital	Inno√Fin MidCap Growth Finance		Inno√Fin Infectious Diseases	
SMEs and small Mid-Caps < 500 Employees	Mid-Caps < 3,000 Employees	Large Caps Typically > 3,000 Employees	SPV, Mid-Caps and Large Caps	Public and Private Sector Promoters
Intermediated SME/Mid-Cap Financing	Intermediated and/or direct Corporate lending	Direct Corporate Lending	Project Finance and/or Direct Corporate Lending	Financial Advisory















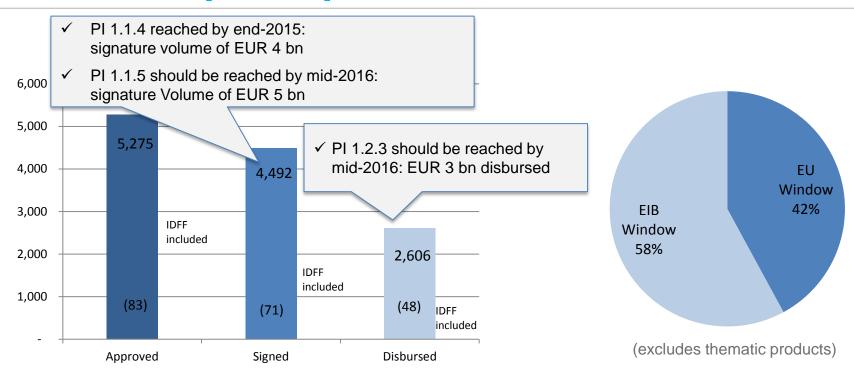








Business plan update (end-April 2016)



Current signature pipeline has 54 transactions with a total volume of over EUR 3 bn.
 EIB expects to sign at least EUR 2 bn of InnovFin transactions in 2016.

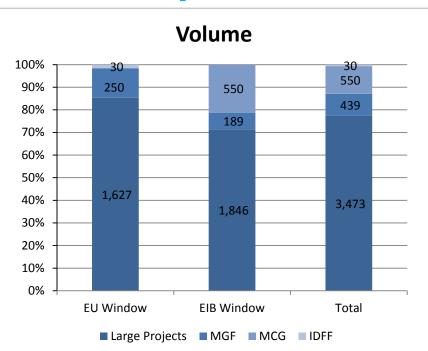


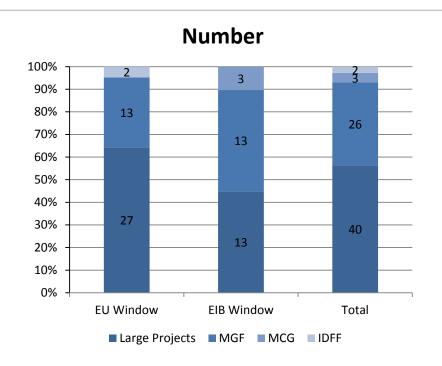






Product split





	% Total No. Operations	% Total Volume Operations	Average Operation Amount
MidCap Growth Finance (MGF)	37%	10%	EUR 17 m
MidCap Guarantee (MCG)	4%	12%	EUR 183 m
Large Projects	56%	77%	EUR 87 m
Infectious Diseases (IDFF)	3%	1%	EUR 15 m

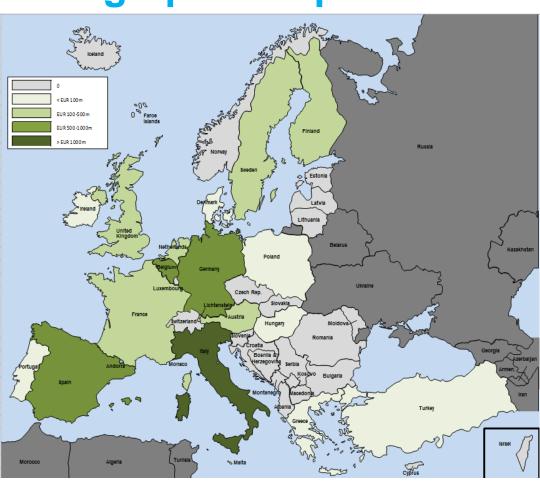




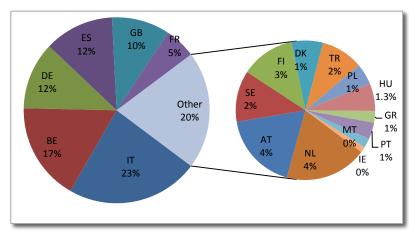




Geographical spread



- InnovFin has reached 18 countries
 17 MS and 1 AC (Turkey).
- MGF has extended geographical outreach to countries such as Hungary, Greece, Portugal, Austria, Denmark and Belgium.



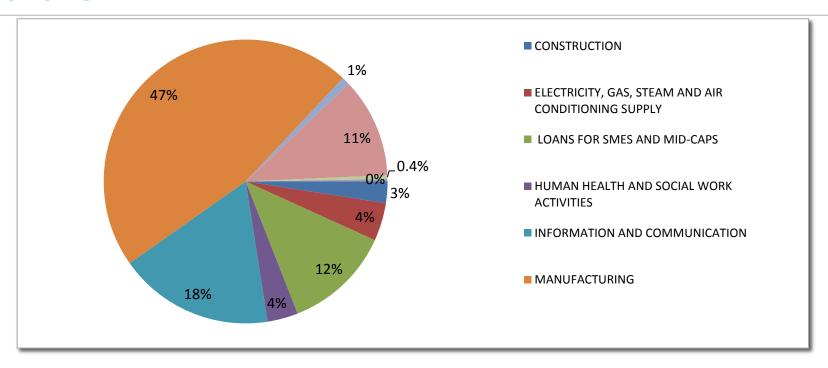








Sectors



- InnovFin (as did RSFF) targets typical R&I-intensive industries like ICT, Manufacturing, Life Science/Health and Renewable Energy.
- Signatures in the manufacturing sector cover Automotive 40%, Life Sciences 22%, Energy (e.g. manufacture of wind turbines and solar panels) 17%, other sectors (e.g metallurgy) 21%

6 7









MidCap Guarantee (MCG): status

- First three pilot transactions Commerzbank, ING Belgium, KBC Bank signed.
- Fourth pilot deal with IKB (DE) in internal approval process: signature due end-Q2 2016 (EUR 150 m).
- Total signature volume to date remains EUR 550 m (20% of InnovFin business plan).
- EUR 12m of allocations reported to EIB.
- Five applications received since publication of Call for Expression of Interest in May 2015:
 - MCG operations with Banco BPI (EUR 150 m PT) and Pohjola Bank (EUR 150 m SF) to be presented for internal approval in Q2 2016 and expected to be signed in Q3.
 - Applications from NIBC (EUR 250 m NL) & Česká spořitelna (EUR 50 m CZ) under appraisal.
 - Application from Banca Monte dei Paschi di Siena (EUR 40 m IT) in pipeline.
 - Additional applications expected from France and Spain.







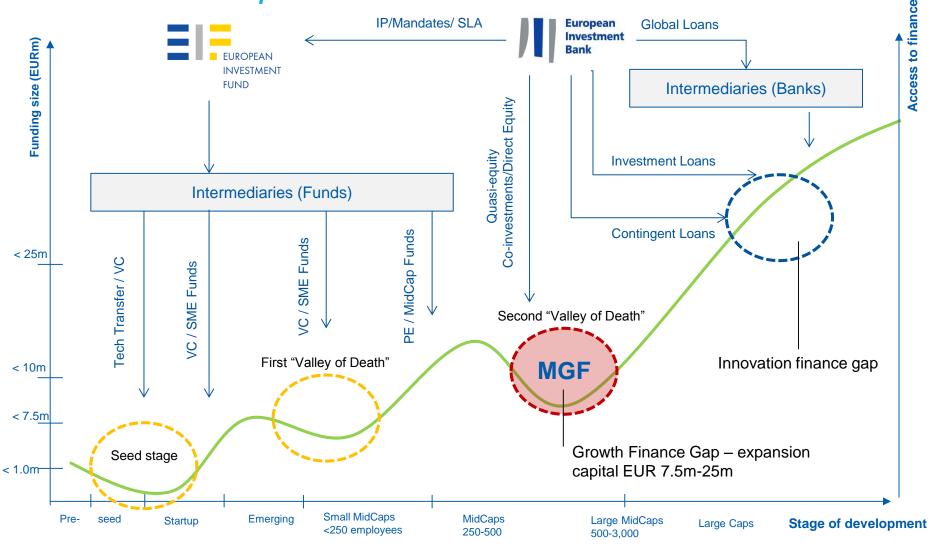


MidCap Growth Finance (MGF): status

- More than 650 leads screened since launch
- 30 operations approved
- 28 signed for a total EUR 478 m
- In 2016 (Jan.-May), 5 operations signed for a total EUR 73.5 m
- MGF accounted for over one-third of all InnovFin operations signed in 2015
- 14 countries covered, inc. Portugal, Hungary, Ireland and Greece
- 8 equity-type operations signed, all on EIB's own balance-heet
- Pipeline nearly EUR 950m, 75% equity—type deals expected to be executed under EFSI in Q2/Q3 2016
- · Market acceptance extremely good, with snowball effect and increasing demand
- Many EIF-supported funds expressing interest, especially in quasi-equity deals
- Discussions on EFSI / InnovFin allocation

MidCap Growth Finance (MGF)

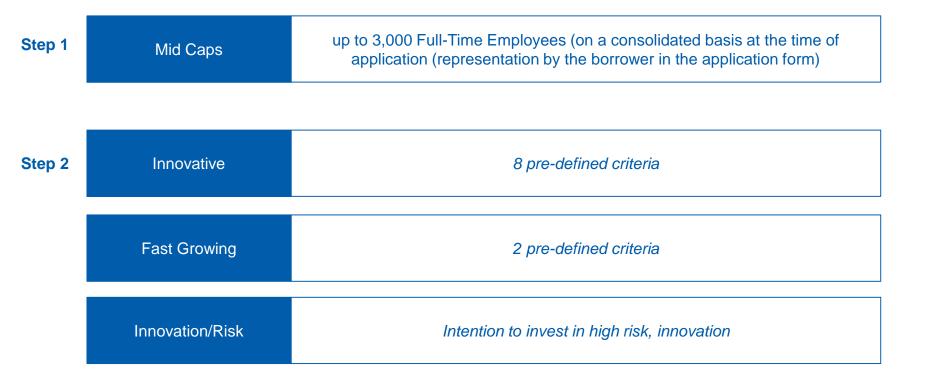
Where it sits in the product mix



MidCap Growth Finance (MGF) Objectives

- Smaller tickets
- ☐ Higher risk
- Eligible counterparty concept
- ☐ Flexible structures
- Shorter approval process
- Reduction of red tape
- Deliver poster cases

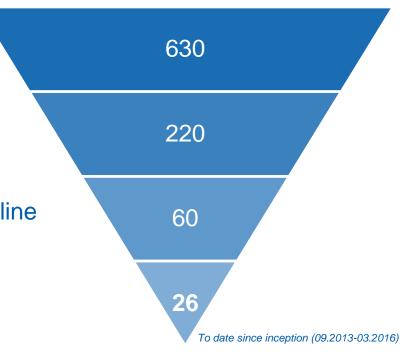
MidCap Growth Finance (MGF) Eligibility



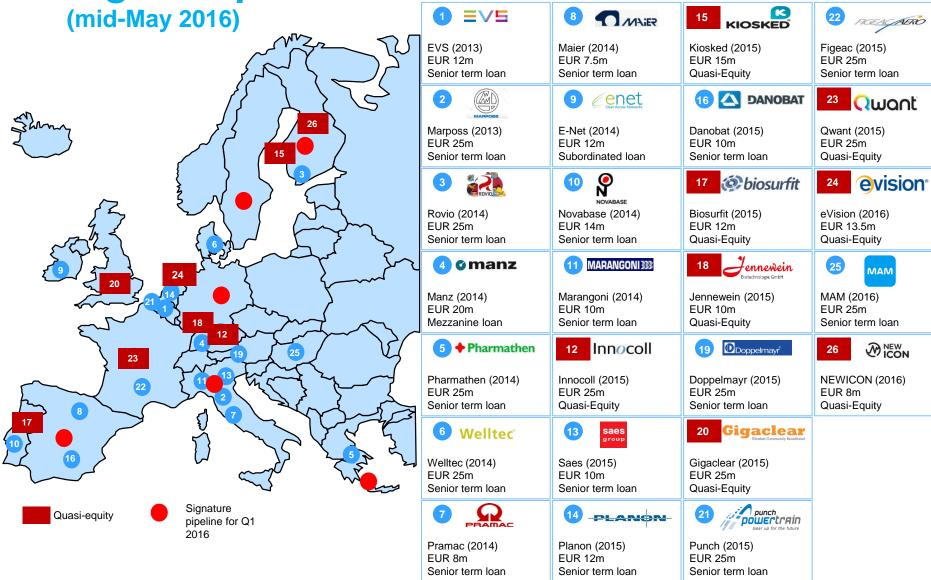
MidCap Growth Finance (MGF) Deal-flow



- Number of leads further analyzed
- Number of leads included in the pipeline
- Number of operations signed

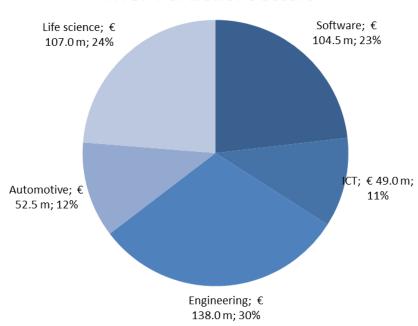


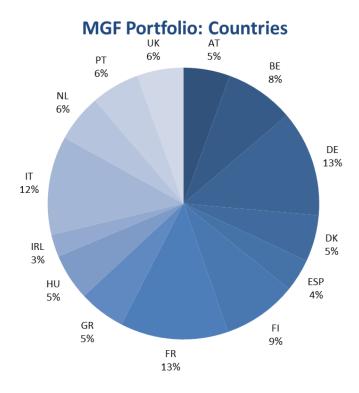
MidCap Growth Finance (MGF) Signed operations



MidCap Growth Finance (MGF) Geography/sectors

MGF Portfolio: Sectors





MidCap Growth Finance (MGF)

Poster cases Wellter







InnovFin products







SMEs	Mid-Caps	Large Caps	Thematic Finance	Advisory
Inno√Fin SME Guarantee	InnovFin MidCap Guarantee	InnovFin Large Projects	Inno√Fin Energy Demo Projects	InnovFin Advisory
Inno√Fin SME Venture Capital	Inno√Fin MidCap Growth Finance		InnovFin Infectious Diseases	
SMEs and small Mid-Caps < 500 Employees	Mid-Caps < 3,000 Employees	Large Caps Typically > 3,000 Employees	SPV, Mid-Caps and Large Caps	Public and Private Sector Promoters
Intermediated SME/Mid-Cap Financing	Intermediated and/or direct Corporate lending	Direct Corporate Lending	Project Finance and/or Direct Corporate Lending	Financial Advisory

direct products











Apr.

Energy Demo Projects (EDP): status

Oct.



June

- Due diligence on 1 project
- · Screening of new leads

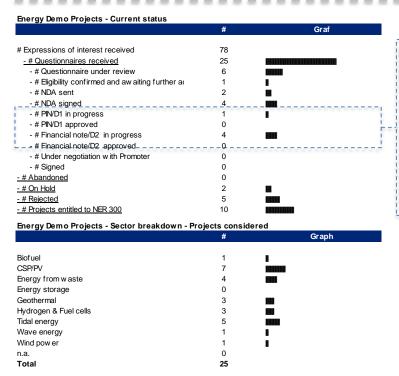


- Due diligence on 2 project
- · Screening of new leads



Dec.

- Due diligence on 4 project
- Initial assessment on 1 project
- · Screening of new leads



Fuel cell electric busses	Windfloat	Stroma tidal turbine array	Sound of Islay tidal turbine array	Wave Energy Device
Up to EUR 25m	Up to EUR 25m	Up to EUR 20m	Up to EUR 20m	Up to EUR 10m
Deployment of fuel cell electric buses as a one- stop-shop to public transport operators	Wind farm using wind float technology	Installation and operation of an array of four small-scale tidal turbines	Implementation and operation of a grid-connected tidal-current turbine array	Demonstration at scale of a device converting wave energy into electricity

12/05/2016









IDFF: status (1/2)

June 2015 December 2015 April 2016



Cavidi signed (EUR 10m)



Transgene signed (EUR 20m)



- Sanofi negotiations ongoing
- · Several appraisals ongoing

Infectious Diseases Finance Facility		
	#	Graph
# projects received	46	
- # Projects still considered	19	
- # First interaction	13	
- # Questionnaire reception pending	0	
- # Projects under validation by PJ	0	
- # Validated by PJ	0	
- # NDA sent	0	
- # NDA signed	1	
- # PIN/D1 in progress	2	
- # PIN/D1 approved	0	
- # Eligibility checklist sent (approved)	5 (3)	
- # Financial note/D2 in progress	2	
- # Financial note/D2 approved	0	
- # Under negotiation with Promoter	1	
- # Signed	2	
- # Projects on hold	18	
- # Projects refused	7	

Infectious Diseases Finance Facility - Sector breakdown

	#	Graph
Vaccine	15	
Drug	16	
Device	10	
Other	5	
Total	46	

12/05/2016

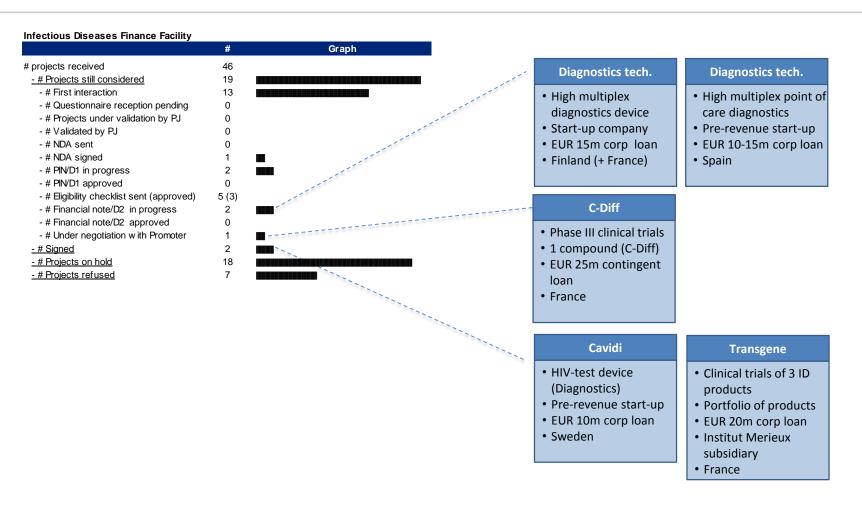








IDFF: status (2/2)



12/05/2016

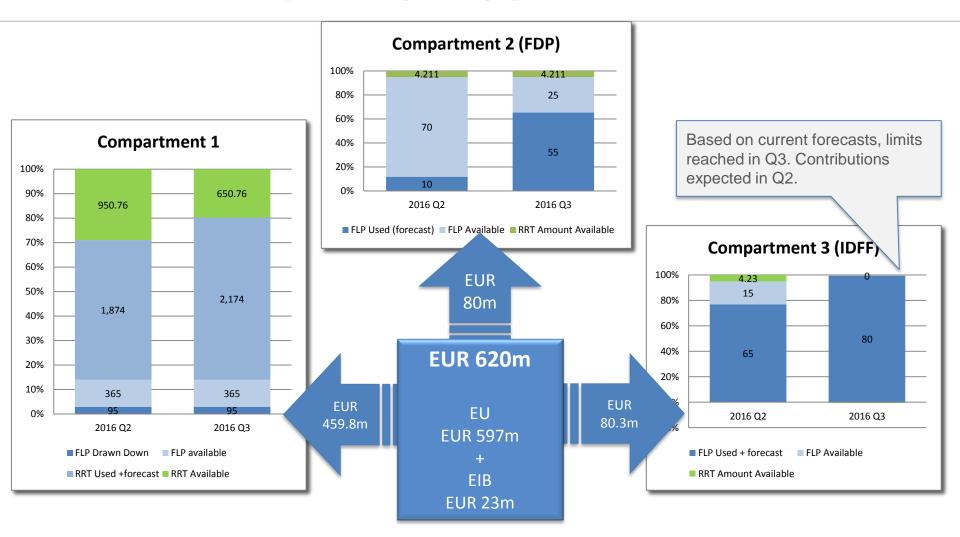








EU first-loss piece (FLP) portfolios (end-April 2016)











Signature pipeline to end-2016 – Large Projects (LP)

LP Operation Name	Amount (EUR m)
XYLEM WATER TECHNOLOGIES II	100.0
URBASER WASTE MANAGEMENT RDI AND INVESTMENT	90.0
GORENJE RDI PROJECT	50.0
INNOVATIVE GAS AND STEAM TURBINE DEVELOPMENT	100.0
ICL RDI	120.7
TUNISIE TELECOM FIBRE AND 4G ROLLOUT	105.0
EUROPEAN SPALLATION NEUTRON SOURCE (ESS)	450.0
TREVES AUTOMOTIVE INTERIOR TRIM AND ACOUSTIC RDI	30.0
CERN - HIGH LUMINOSITY LARGE HADRON COLLIDER	227.5
JAGUAR LAND ROVER FUEL EFFICIENCY RDI	238.3
INSTITUT NATIONAL DES RADIOELEMENTS (IRE) RDI	100.0
TWI MANUFACTURING AND MATERAIL SCIENCE RDI	63.8
CMI ENERGY AND MATERIALS RDI	25.0
IMI R&D PROGRAMME	47.9
LP Total	1748.2









Signature pipeline to end-2016 – MidCap Growth Finance

MGF Operation Name	Amount (EUR m)
MODULAR ICT INFRASTRUCTURES (MGF)	7.5
ENGINE TECH (MGF)	7.5
ECO-WOOD (MGF)	10.0
CANATU (MGF)	12.0
TORQEEDO (MGF)	8.0
FROSMO (MGF)	8.5
FINEOS (MGF)	15.0
HYPEROPTIC (MGF)	25.0
IMAGE SEMICONDUCTORS RDI (MGF)	20.0
DIGITAL EDUCATION (MGF)	10.0
VACCINE DEVELOPMENT RDI (MGF)	25.0
ADAMO (MGF)	10.0
SEAMLESS (MGF)	15.0
ULTIMAKER (MGF)	15.0

MGF Operation Name	Amount (EUR m)
FORSEE POWER (MGF)	10.0
ENEVO (MGF)	11.0
ELECTRIC MOTORS RDI (MGF)	20.0
AMICRA (MGF)	10.0
BOOSTHEAT (MGF)	20.0
MECAFI (MGF)	25.0
MLS (MGF)	10.0
DRUG DISCOVERY RDI (MGF)	25.0
UPSTREAM (MGF)	25.0
OLMIX (MGF)	25.0
EVERY ANGLE (MGF)	7.5
MECHATRONIC RDI (MGF)	25.0
MGF Total	402.0









Signature pipeline to end-2016 – MCG & IDFF + EDP

MCG Operation Name	Amount (EUR m)
OP BANK MID-CAP GUARANTEE	150.0
CESKA SPORITELNA INNOVFIN MID-CAP GUARANTEE	50.0
BPI INNOVFIN MID-CAP GUARANTEE	150.0
IKB - MID-CAP GUARANTEE	150.0
NIBC MID-CAP GUARANTEE	250.0
MCG Total	750.0

IDFF Operation Name	Amount (EUR m)
C-DIFF DEVELOPMENT (IDFF)	25.0
MOBIDIAG (IDFF)	10.0
STAT-DIAGNOSTICA DIAGCORE (IDFF)	15.0
BIOCARTIS (IDFF)	20.0
IDFF Total	70.0

EDP Operation Name	Amount (EUR m)
WAVE ENERGY DEVICE (FDP)	10.0
WINDFLOAT INNOVFIN FDP	25.0
SOUND OF ISLAY TIDAL TURBINE ARRAY (FDP)	20.0
STROMA TIDAL TURBINE ARRAY (FDP)	20.0
FDP Total	75.0



InnovFin products







SMEs	Mid-Caps	Large Caps	Thematic Finance	Advisory
Inno√Fin SME Guarantee	InnovFin MidCap Guarantee	InnovFin Large Projects	Inno√Fin Energy Demo Projects	InnovFin Advisory
Inno√Fin SME Venture Capital	Inno√Fin MidCap Growth Finance		InnovFin Infectious Diseases	
SMEs and small Mid-Caps < 500 Employees	Mid-Caps < 3,000 Employees	Large Caps Typically > 3,000 Employees	SPV, Mid-Caps and Large Caps	Public and Private Sector Promoters
Intermediated SME/Mid-Cap Financing	Intermediated and/or direct Corporate lending	Direct Corporate Lending	Project Finance and/or Direct Corporate Lending	Financial Advisory

direct products







Implementation update

April 2016





RSI implementation:

- 47 applications
 - 44 for the direct guarantee
 - 3 applications for the counter-guarantee
- 40 guarantee contracts signed (including 4 increases)
 - covering 18 countries
 - for a total guarantee amount of EUR 1.54bn
- Enabling over EUR 3.1bn of loans/ leases to innovative SMEs and Small Mid-Caps

Pilot implemented over 2012 - 2014

InnovFin implementation to-date:

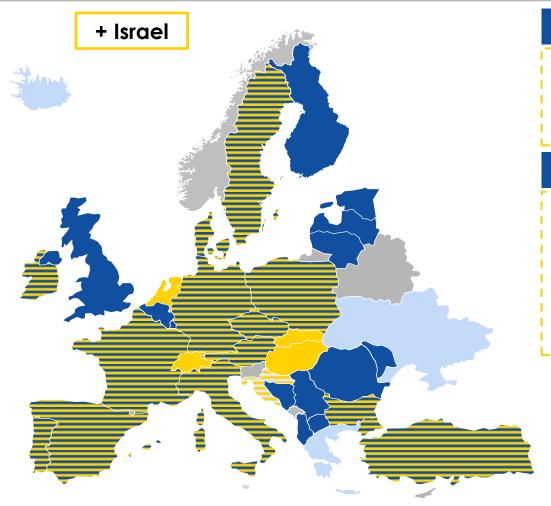
Since October 2014

- 77 applications
 - 68 for the direct guarantee
 - 9 applications for the counter-guarantee
- 61 agreements signed (multiple Fls under umbrella applications)
 - covering 27 countries
 - for a total guarantee amount of EUR 3bn
- Enabling over EUR 6.9bn of loans/ leases to innovative SMEs and Small Mid Caps
- Full utilisation of the EU Contribution paid to SMEG (EUR 292m approx.)
- Therefore, tapping-into the EFSI frontloading mechanism for EUR 300m approx (EFSI FLP)

Geographic distribution







Risk Sharing Instrument (RSI)

- Implemented during 2012 2014
- Deployed in <u>18 countries</u>

InnovFin SMEG

- First signature in 10/2014
- Deployed in <u>27 countries</u> as of April 2016
- Additional <u>countries</u> in the pipeline

Legend:

RSI covered countries
InnovFin covered countries
InnovFin new applications
RSI covered & InnovFin applied
RSI & InnovFin covered countries

InnovFin distribution List of intermediaries





(April 2016)

	Sianed	quarantee	transactions
--	--------	-----------	--------------

Signed guarantee transactions (continued)

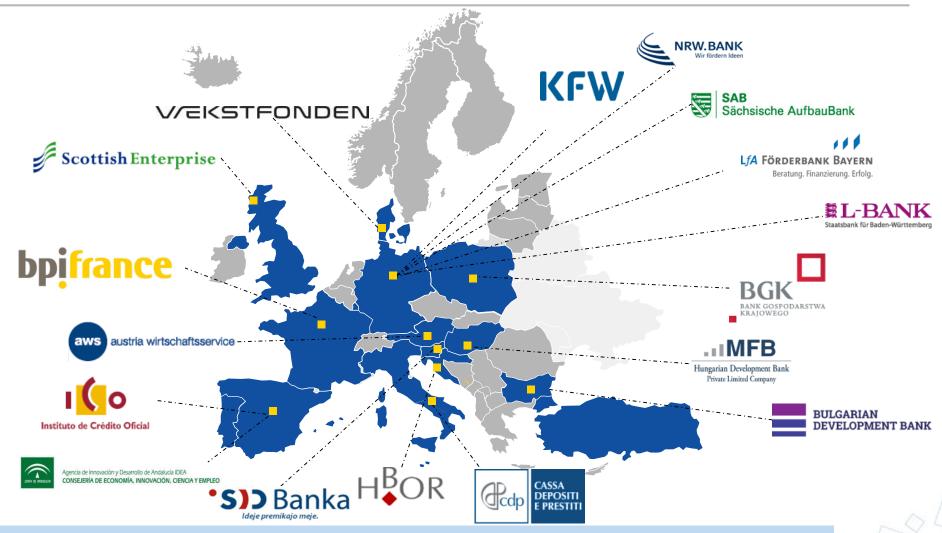
InnovFin Intermediary ** Names	Country	Guarantee Amount (EURm)	Signature date	# InnovFin Intermediary Names	Country	Guarantee Amount (EURm)	Signature date	# Countries (alphabetically)
1 Bankinter	Spain	100.0	27-Oct-14	26 Barclays	United Kingdom	70.0	15-Sep-15	1 Albania
2 BPI	Portugal	100.0	27-Nov-14	27 MCTAA	Italy	15.0	06-Oct-15	2 Austria
3 Vaeksfonden	Denmark	67.5	28-Nov-14	28 Inveready	Spain	3.3	26-Nov-15	3 Belgium
4 Almi	Sweden	66.0	22-Jan-15	29 ING Bel	Belgium	50.0	17-Dec-15	4 BiH
5 AWS	Austria	48.0	30-Jan-15	30 CDP-SACE	Italy	150.0	18-Dec-15	5 Bulgaria
6 LHV	Estonia	20.0	12-Feb-15	31 CERSA	Spain	60.0	04-Jan-16	6 Czech Republic
7 Ceska sporitelna	Czech Republic	50.0	26-Mar-15	32 LfA Forderbank Bayern	Germany	35.0	04-Jan-16	7 Denmark
8 Komercni	Czech Republic	75.0	26-Mar-15	33 KfW	Germany	125.0	04-Jan-16	8 Estonia
9 Anthilia Capital Partners	Italy	25.0	02-Apr-15	34 BPCE - Banque Populaire	France	150.0	06-Jan-16	9 Finland
10 BPlfrance financement	France	200.0	22-Apr-15	35 Commerzbank	Germany	100.0	13-Jan-16	10 France
11 Credem	Italy	110.0	20-May-15	36 Banca CRS	Italy	15.0	18-Jan-16	11 Germany
12 ING Luxembourg	Luxembourg	25.0	21-May-15	37 Raiffeisen Bank	Bulgaria	17.5	20-Jan-16	12 Ireland
13 Idea Bank SA	Poland	10.0	29-May-15	38 ProCredit Umbrella	BiH, ALB, BGR, MDA, SRB, ROU, FYROM	125.0	21-Jan-16	13 Israel
14 Santander UK	United Kingdom	70.0	12-Jun-15	39 Norrlandsfonden	Sweden	9.0	25-Jan-16	14 Italy
15 Belfius	Belgium	50.0	16-Jun-15	40 CREVAL	Italy	75.0	26-Jan-16	15 Latvia
16 Bank of Ireland	Ireland	50.0	16-Jun-15	41 Bari	Italy	50.0	01-Feb-16	16 Lithuania
17 DB	Germany	150.0	17-Jun-15	42 Bank Leumi	Israel	45.0	02-Feb-16	17 Luxembourg
18 Banif	Portugal	10.0	26-Jun-15	43 TSKB	Turkey	10.0	17-Feb-16	18 Macedonia
19 Bürgschaftsbank	Germany	17.5	30-Jun-15	44 Banco Popolare	Italy	150.0	18-Feb-16	19 Moldova
20 BIL	Luxembourg	30.0	01-Jul-15	45 BCC Cambiano (umbrella)	Italy	45.0	08-Mar-16	20 Poland
21 LBank	Germany	20.0	13-Jul-15	46 Pohjola	Finland, Latvia, Lithuania, Estonia	75.0	29-Mar-16	21 Portugal
22 BPER	Italy	50.0	14-Jul-15	47 BPCE - Caisses d'Epargne	France	50.0	08-Apr-16	22 Romania
23 Novo Banco	Portugal	100.0	24-Jul-15	48 LBP	France	20.0	08-Apr-16	23 Serbia
24 Sowalfin	Belgium	10.0	10-Sep-15	49 Entrepreneur Venture	France	25.0	08-Apr-16	24 Spain
25 BCP Millennium	Portugal	100.0	11-Sep-15	50 Raiffeisen Leasing Polska	Poland	17.5	20-Apr-16	25 Sweden
				Total signed		3,041.3		26 Turkey
								27 United Kingdom

24 applications currently under review for additional guarantee of EUR 1.1 bn

17 NPI EIF shareholders across Member States







Cooperation with NPIs under InnovFin **InnovFin**

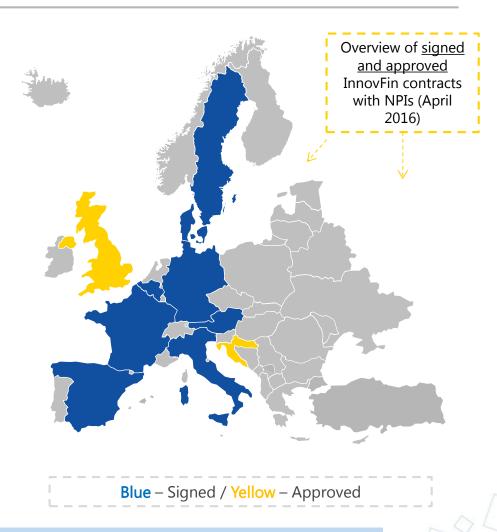




InnovFin implementation:

(April 2016)

- 21 application received from 29 NPIs (part of NPIs applied under umbrella applications)
- 13 guarantee contracts signed
 - covering 8 countries
 - for a total guarantee amount of **EUR 810m** and portfolio volume of EUR 2.5bn
- 7 application relate to EIF shareholders and their subsidiaries

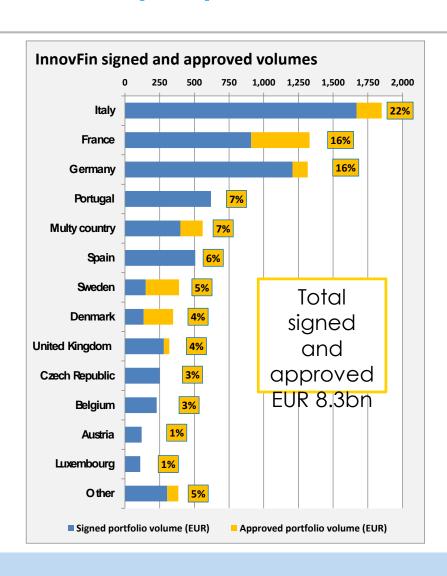


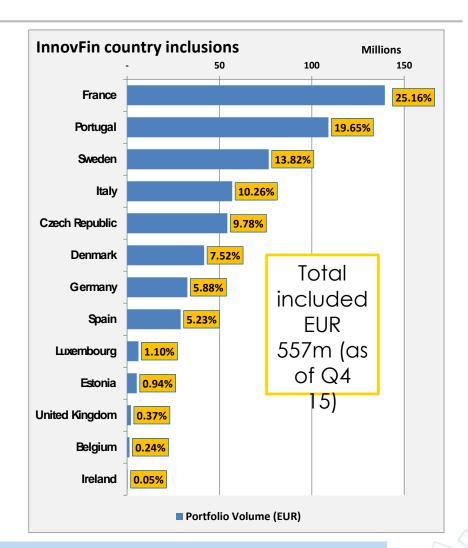


Absorption status Country expectations & inclusions SME Guarantee





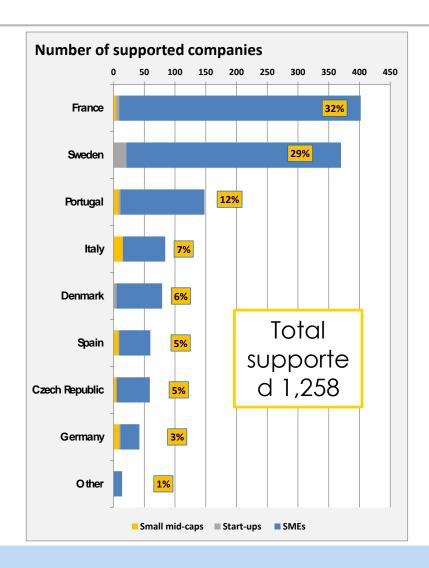




Absorption status Inclusions (as of Q4 2015)







 Total originated portfolio volume amounts to EUR 557m with a guarantee amount of EUR 275m

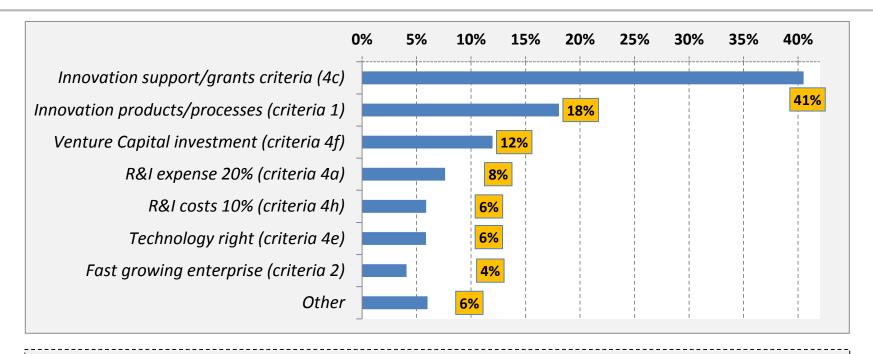
Portfolio characteristics:

- 1,258 SMEs and small mid-caps supported
 - Of which 49 small mid-caps
 and 37 start-ups
- 1,290 loans/leases with an average size of c. EUR 430,000
- Average transaction maturity of6.13 years

Eligibility criteria Inclusions & innovation criteria







- > Typical SME or small mid-cap loan covered by InnovFin guarantee:
 - Received grants/schemes form EU R&I schemes (Horizon 2020 or FP7);
 - Are producing, developing or implementing innovative new products, processes or services;
 - Had a venture capital/business angel investment;
 - Is a fast growing enterprise;
 - Has registered at least one technology right; or
 - Has satisfactory proportion of R&I Costs as % of total operating costs.

Challenges Going forward





Challenges:

- Innovation criteria:
 - Questions of Intermediaries on country specific application
 - Further expansion of scope of innovation criteria required by the market
 - Coaching needed
- Reporting: further intense coaching needed
- Selection process adaptation to reflect diversity of financial intermediaries
- Focus on countries not yet covered under InnovFin

Actions

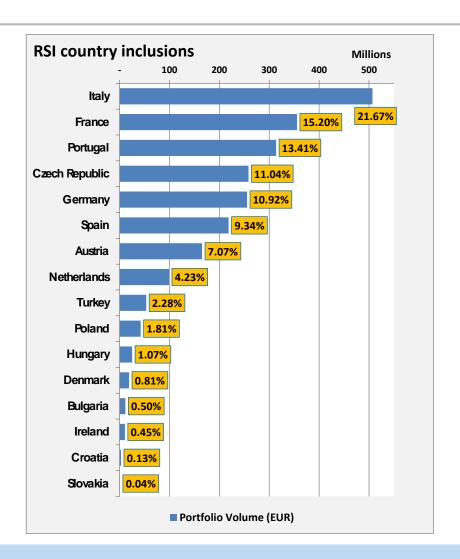
Guidance & pragmatic approach applied:

- Introduction of new innovation criteria
- Update of FAQ and Call for Expression of Interest on EIF website
- Continuous support to financial intermediaries
- Presentations focusing on innovation criteria understanding



RSI Absorption status Country origination (Q4 2015)





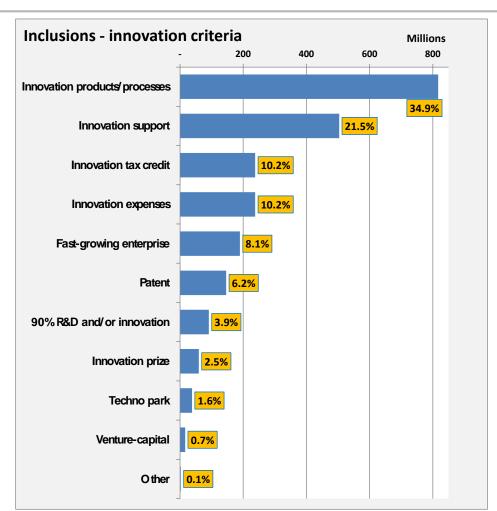
- Total originated RSI portfolio volume amounts to EUR 2,340m with a guarantee amount of EUR 1,133m
- Inclusions above the targeted amount of EUR 1,125m

Portfolio characteristics:

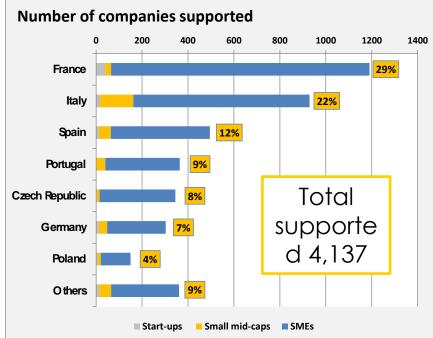
- 4,137 SMEs and small mid-caps supported
 - Of which 375 small mid-caps and104 start-ups
- 4,741 loans/leases with an average size of c. EUR 500,000
- Average transaction maturity of 5.6
 years

RSI Absorption status Innovation eligibility criteria (Q4 2015)





 All innovation criteria utilised, some more popular than others





SME Initiative Overview



SME Initiative Spain:

- Signature of agreements between Kingdom of Spain, European Commission, EIF and EIB:
 26/01/2015
- Call for expression of Interest published: 23/02/2015 and republished on 14/10/2015
- 9 applications already received, of which 7 are signed
- 2 transactions under appraisal expected to be signed on 1H 2016
- 6 out of the 16 regions are fully committed in the first 7 transactions

SME Initiative Malta:

- Signature of mandate agreements between Malta, European Commission, EIF and EIB: 14/07/2015
- 1 transaction signed already and another on the way
- Expected support to over 800 SMEs and small mid-caps

SME Initiative Bulgaria

- Signature of mandate agreements between Republic of Bulgaria, European Commission, EIF and EIB: 02/03/2016
- Call for expression of Interest published May 2016
- Strong interest from the market during market testing
- Expected to support c. 3,000 SMEs and small mid-caps

SME Initiative: *Pipeline in Spain and Malta*



Financial Intermediary (Name) (Name)	Type of Operation (guarantee/ counter- counter-guarantee) guarantee)	Status of Operation	Portfolio Volume (EURm)	Guarantee Amount (EURm)	Date of Signature	Availability Period Start Date		
SME Initiative - Spain								
Bankia	Guarantee	Signed	320	160	29.07.2015	29.09.2015		
Banco Sabadell	Guarantee	Signed	625	312.5	29.07.2015	01.10.2015		
Banco Popular	Guarantee	Signed	1,000	500	29.07.2015	01.10.2015		
Caixabank	Guarantee	Signed	800	400	29.07.2015	29.09.2015		
Banco Santander	Guarantee	Signed	1,000	500	30.07.2015	28.09.2015		
Bankinter	Guarantee	Signed	300	150	30.09.2015	01.10.2015		
Bankia II	Guarantee	Signed	300	150	04.03.2016	09.03.2016		
Spain - subtotal			4,345	2,173				
SME Initiative - Malta								
Bank of Valletta	Guarantee	Signed	61	46	25.01.2016	15.02.2016		
Malta - subtotal			<i>61</i>	46				
SME Initiative - total			4,406	2,219				

SME Initiative: Spain Country coverage



- Additional 2 transactions under appraisal for a total portfolio volume of c. EUR 350m
- Total inclusions under SME Initiative Spain amount to over EUR 1.13bn
- Expected portfolio characteristics:
 - Over 11,000 SMEs and small mid-caps supported, out of which 271 are Horizon 2020 final recipients
 - 11,500 loans/leases with an average size of c. EUR 100,000
 - Final beneficiaries in wholesale/retail trade and manufacturing

Conclusions



- Absorption under RSI above target of EUR 1,125m
- Significant growth in InnovFin signatures boosted by EFSI
- Continuous support to Financial Intermediaries with respect to reporting requirements and innovation eligibility criteria
- Introduction of new eligibility criteria to facilitate utilisation
- Focus on the countries not yet covered under EFSI and InnovFin
- Update of FAQ and Call for Expression of Interest on EIF website
- SME Initiative Option 1 started successfully in Spain and Malta
- 6 regions in Spain fully committed under SME Initiative
- SME Initiative Bulgaria: Call for expression of Interest to be published in May 2016
- SME Initiatives to come Romania, Finland and Italy



InnovFin SME VC first transactions signed



- 1 Operation with Early-stage Financial Intermediary :
 - Bullnet Capital III SCR http://www.grupobullnet.com/

 Transat fund size 6 40ms 6 10 0ms aut of IEE

Target fund size € 40m, € 19.0m out of IFE ICT technologies



- 3 Operations with Multi-stage Financial Intermediaries:
 - Set Fund II http://www.setventures.com/
 Target fund size € 50m
 € 6.7m out of IFE and € 6.7m out of EFG
 Cleantech



Panakés Fund I - http://www.panakes.it/
Target fund size €80m
€ 12.8m out of IFE and € 6.2m out of EFG
Lifesciences



CapHorn 2, FPCI - http://www.caphorninvest.fr/
 Target fund size € 100m
 € 14.3m out of IFE and € 14.3m out of EFG
 ICT technologies



InnovFin SME VC summary pipeline



- [15] operations with Early Stage Intermediaries currently considered under IFE for aggregate amount of up to € [290]m, of which:
 - [11] new VC operations for the aggregate approx. amount € [225]m, of which:
 - [2] VC operations for aggregate amount of € [28.5] m were already approved by the EIF BoD expected to be signed in Q2 – Q3 2016(*)
 - [5] VC operations in advanced evaluation stage expected to be approved and signed in 2016
 - [4] BA funds operations for aggregate approx. amount € [65]m
 - [2] BA Funds in advanced evaluation stage with expected signatures in Q3 2016 (*)
 - 13 operations originated from the EIF customary channel, 2 operations from the Call for Expression of Interest
- **Fund Manager location**: Israel, Sweden, Hungary, Estonia, Belgium, Ireland France, Spain, Czech Republic, Greece, Portugal
- Expected geographical location of **Final Beneficiaries**: Spain, CEE, France, Israel, Ireland, Hungary, Baltics and Nordic markets, Portugal
- Sectors expected to be covered: ICT, Clean Technologies, Lifescience, Healthcare, Security

Way ahead



- Pipeline increasingly expanding while the market is learning the opportunities under InnovFin SME
 VC
 - InnovFin SME VC market awareness as part of the InnovFin market events
 - Upcoming events covering: Tunisia, Armenia, Israel, Moldova, Ukraine
- € 125m of EU Contribution to IFE committed by DG R&I in 2015, including with respect to BA ICT window
- Additional resources to the IFE are urgently needed to meet the market demand, also in view of increased product scope under the new IFE facility:
 - EU Contribution for 2016 yet to be committed by DG R&I to IFE
 - GIF 1 Revenues and Repayments for 2014 for the aggregate amount of € 12.4m were notified by EIF to EC on 15 February 2016 and are to be recommitted by DG R&I to IFE
 - GIF 1 Revenues and Repayments for 2015 are currently being calculated and will be notified by EIF to EC during the course of June 2016
- New IFE structure will further leverage EU Contribution to IFE with EIF and EFSI resources:
 - Negotiations are at the final stage
 - EIF Board approval expected in June 2016
 - Signature of the 6th Amendment of the Delegation Agreement including revised Annex C and 1st Amendment of the EFSI Agreement expected by end of July 2016



First EFG transactions signed



- 2 Operations with Expansion & Growth Financial Intermediaries
 - EMH Partners GmbH http://emh.com/

Target fund size € 122.5m, € 9.5m out of EFG ICT sector

Diorama Hellenic Growth Fund - http://www.decainvestments.eu/

Target fund size € 125m, € 19m out of EFG Generalist



- Set Fund II http://www.setventures.com/
 Target fund size € 50m, € 6.7m out of EFG and € 6.7m out of IFE
 Cleantech
- Panakés Fund I http://www.panakes.it/
 Target fund size € 80m, € 6.2m out of EFG and € 12.8m out of IFE Lifesciences
- CapHorn 2, FPCI http://www.caphorninvest.fr/
 Target fund size € 100m, € 14.3m out of EFG and € 14.3m out of IFE ICT technologies











COSME EFG pipeline



- [8] operations with Expansion & Growth Stage Intermediaries are currently considered under EFG for an aggregate amount of approx. € [102]m(*), of which:
 - [3] operations already approved by the EIF BoD, expected to be signed in May/June 2016 for a amount of approx. € [28]m;
 - [2] operations approved by the EIF BoD in legal negotiation for approx. € [32]m;
 - Additional [3] deals approx. € [42]m under assessment;
 - All operations originated from the EIF customary channel;
- Overall geographic outreach
 - Financial Intermediary location: France, Finland, Germany, Greece, Italy, Luxembourg, Netherlands, Sweden;
 - Expected geographical location of Final Beneficiaries: Austria, Benelux, Czech Republic, Denmark, Finland, France, Germany, Greece, Hungary, Italy, Netherlands, Portugal, Slovakia, Slovenia, Spain, Sweden, UK, Western Balkans;
- Sectors expected to be covered: ICT, Consumer/services oriented sectors, generalist. Support to internationalization.



InnovFin products







SMEs	Mid-Caps	Large Caps	Thematic Finance	Advisory
Inno√Fin SME Guarantee	Inno√Fin MidCap Guarantee	InnovFin Large Projects	Inno√Fin Energy Demo Projects	InnovFin Advisory
Inno√Fin SME Venture Capital	Inno√Fin MidCap Growth Finance		InnovFin Infectious Diseases	
SMEs and small Mid-Caps < 500 Employees	Mid-Caps < 3,000 Employees	Large Caps Typically > 3,000 Employees	SPV, Mid-Caps and Large Caps	Public and Private Sector Promoters
Intermediated SME/Mid-Cap Financing	Intermediated and/or direct Corporate lending	Direct Corporate Lending	Project Finance and/or Direct Corporate Lending	Financial Advisory



